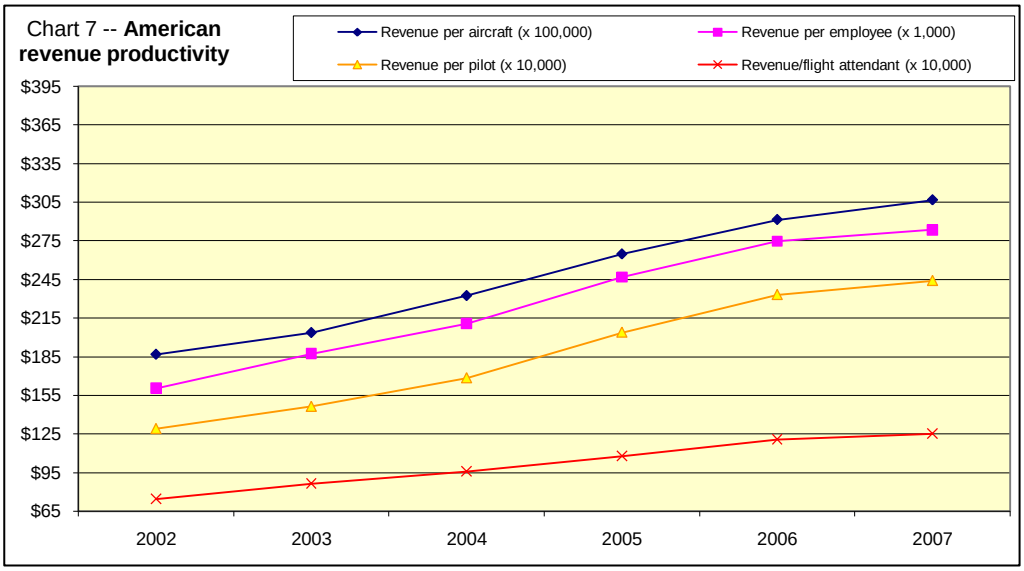
Chart 7 -- **American revenue productivity**
Revenue per aircraft (x 100,000)
Revenue per employee (x 1,000)
Revenue per pilot (x 10,000)
Revenue/flight attendant (x 10,000)
$395
$365
$335
$305
$275
$245
$215
$185
$155
$125
$95
$65
2002
2003
2004
2005
2006
2007

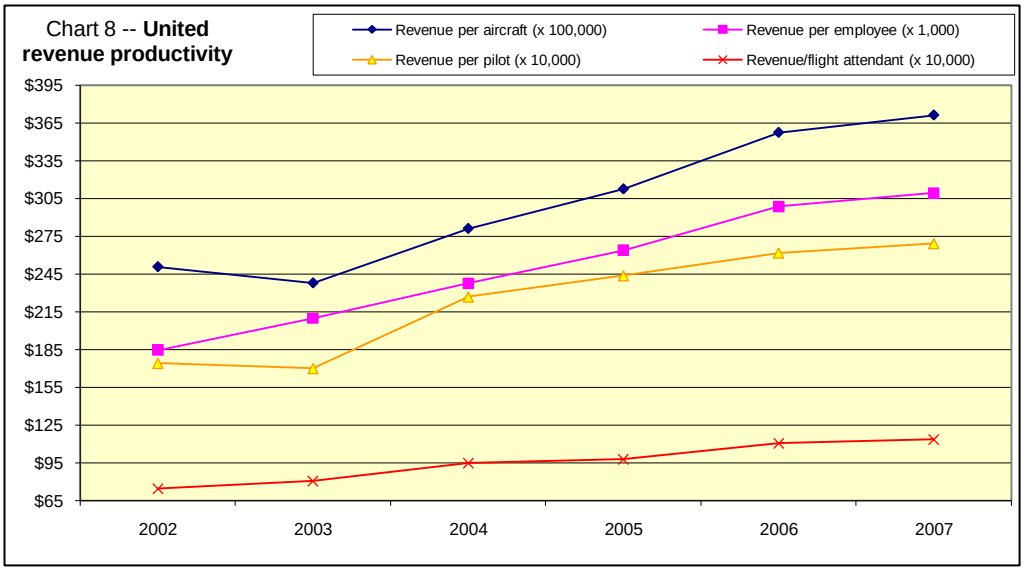
Chart 8 -- **United revenue productivity**
Revenue per aircraft (x 100,000)
Revenue per employee (x 1,000)
Revenue per pilot (x 10,000)
Revenue/flight attendant (x 10,000)
$395
$365
$335
$305
$275
$245
$215
$185
$155
$125
$95
$65
2002
2003
2004
2005
2006
2007

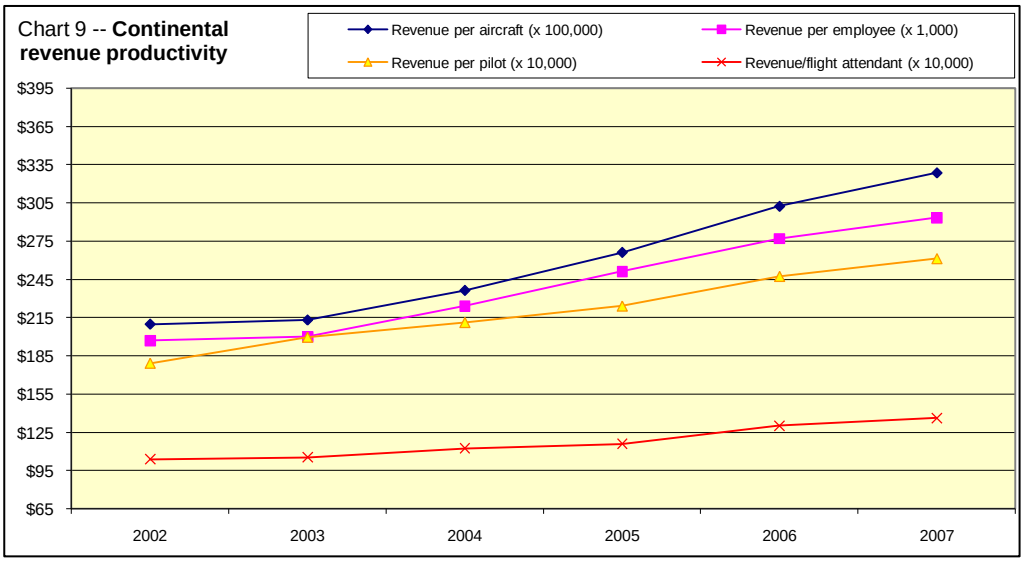
Chart 9 -- **Continental revenue productivity**
Revenue per aircraft (x 100,000)
Revenue per employee (x 1,000)
Revenue per pilot (x 10,000)
Revenue/flight attendant (x 10,000)
$395
$365
$335
$305
$275
$245
$215
$185
$155
$125
$95
$65
2002
2003
2004
2005
2006
2007

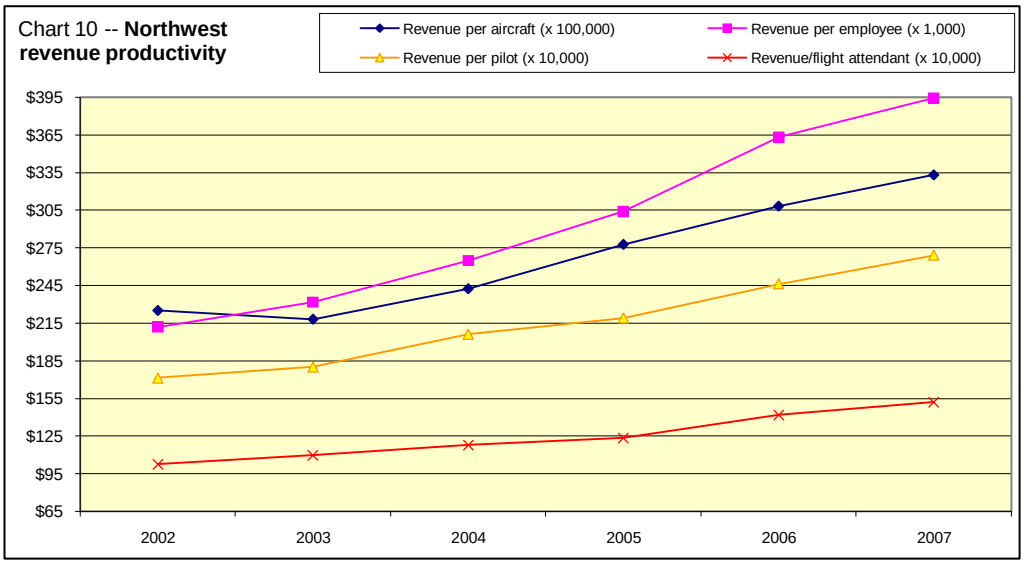
Chart 10 -- **Northwest revenue productivity**
Revenue per aircraft (x 100,000)
Revenue per employee (x 1,000)
Revenue per pilot (x 10,000)
Revenue/flight attendant (x 10,000)
$395
$365
$335
$305
$275
$245
$215
$185
$155
$125
$95
$65
2002
2003
2004
2005
2006
2007

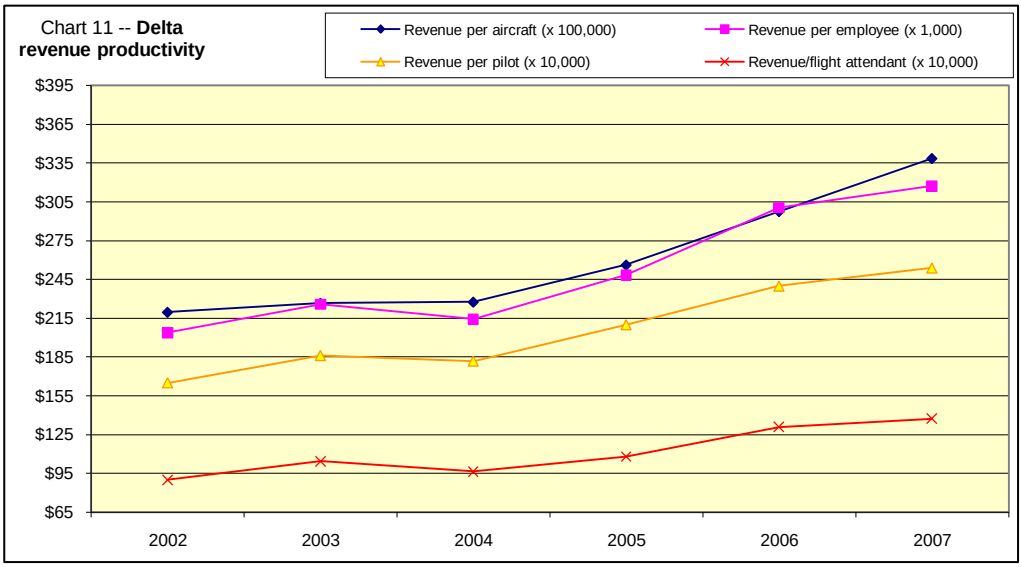
Chart 11 -- **Delta revenue productivity**
Revenue per aircraft (x 100,000)
Revenue per employee (x 1,000)
Revenue per pilot (x 10,000)
Revenue/flight attendant (x 10,000)
$395
$365
$335
$305
$275
$245
$215
$185
$155
$125
$95
$65
2002
2003
2004
2005
2006
2007

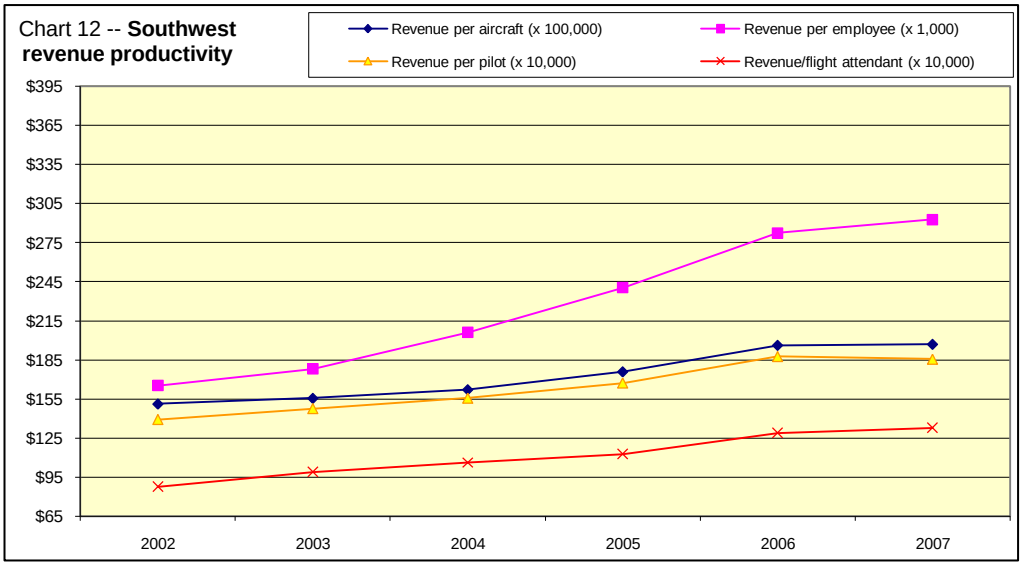
Chart 12 -- **Southwest revenue productivity**
Revenue per aircraft (x 100,000)
Revenue per employee (x 1,000)
Revenue per pilot (x 10,000)
Revenue/flight attendant (x 10,000)
$395
$365
$335
$305
$275
$245
$215
$185
$155
$125
$95
$65
2002
2003
2004
2005
2006
2007

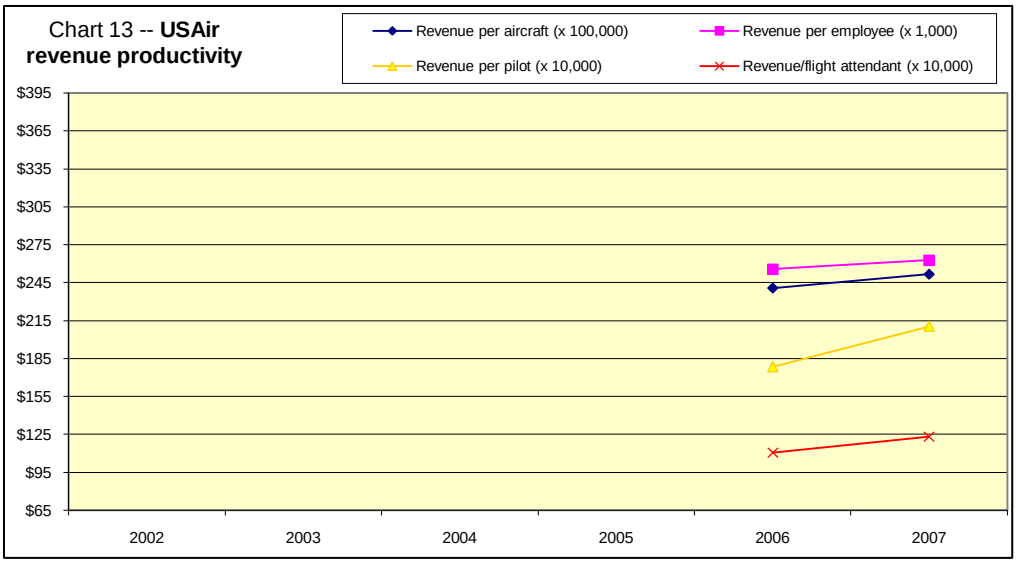
Chart 13 -- **USAir revenue productivity**
Revenue per aircraft (x 100,000)
Revenue per employee (x 1,000)
Revenue per pilot (x 10,000)
Revenue/flight attendant (x 10,000)
$395
$365
$335
$305
$275
$245
$215
$185
$155
$125
$95
$65
2002
2003
2004
2005
2006
2007

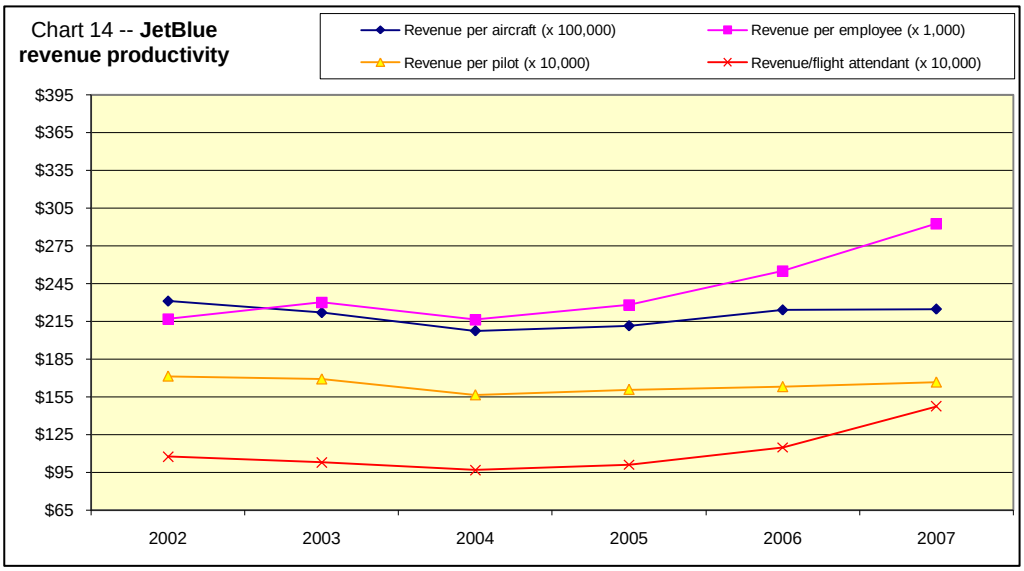
Chart 14 -- **JetBlue revenue productivity**
Revenue per aircraft (x 100,000)
Revenue per employee (x 1,000)
Revenue per pilot (x 10,000)
Revenue/flight attendant (x 10,000)
$395
$365
$335
$305
$275
$245
$215
$185
$155
$125
$95
$65
2002
2003
2004
2005
2006
2007